0 SCHOO Щ 5 M S Σ SAN U



Graduation

Achievement

Student Engagement

Student Attendance

Behavior & Suspension

Culture

2017-18

# Every Child,

By Name and By Need,

To Graduation

# GOAL Increase the percentage of 8th-graders on track to graduation (8th graders who have at least one advanced high school credit)

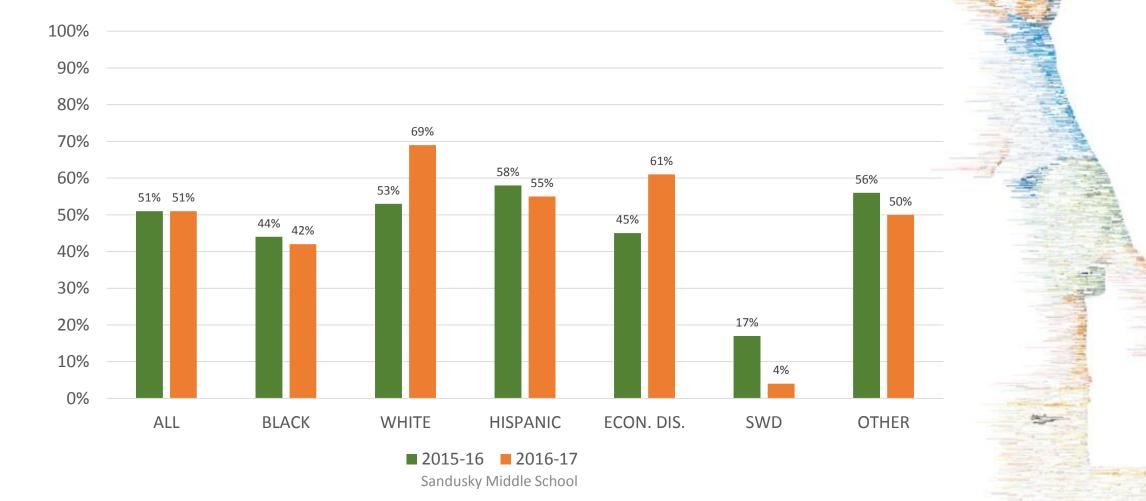
0

**A** 

AD

Every Child, By Name and By Need, To Graduation

2017-18 Targets: ALL 56%, BLACK 48%, WHITE 71%, HISPANIC 60%, ECON. DIS. 65%, STUDENTS WITH DISABILITITES 14%, OTHER 55%

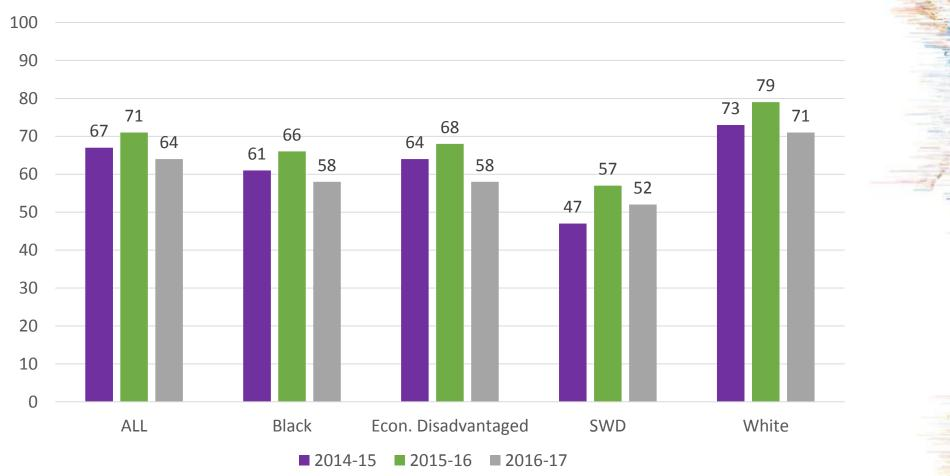


#### Percentage of 8<sup>th</sup> Graders with at Least One Advanced High School Credit

## **GOAL** Increase the percentage of students passing SOL tests

Every Child, By Name and By Need, To Graduation

2017-18 Targets: ALL 68%, BLACK 62%, ECON. DISADVANTAGED 62%, STUDENTS WITH DISABILITITES 57%, WHITE 74%

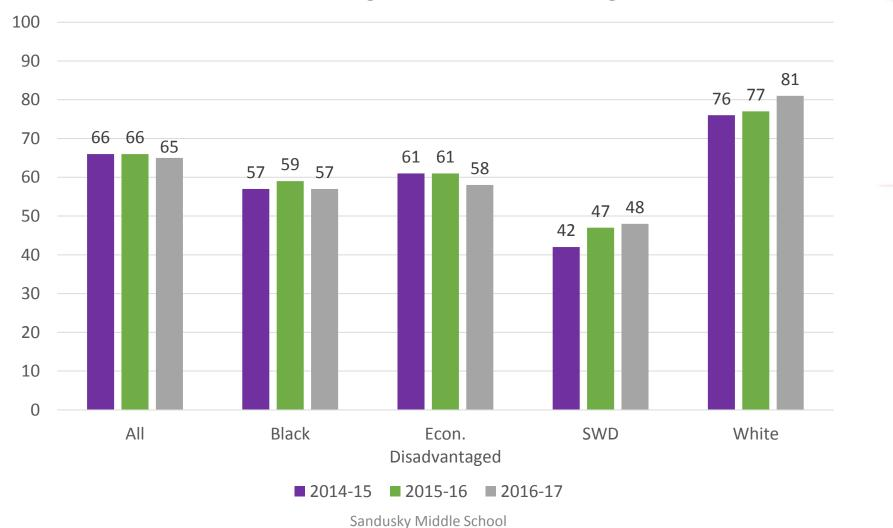


Federal Math SOL Pass Rate Percentage

### **GOAL** Increase the percentage of students passing SOL tests

Every Child, By Name and By Need, To Graduation

2017-18 Targets: ALL 69%, BLACK 61%, ECON. DISADVANTAGED 62%, STUDENTS WITH DISABILITITES 53%, WHITE 83%



Federal Reading SOL Pass Rate Percentage

# ACHIEVEMENT

### **GOAL** Increase the percentage of students passing SOL tests

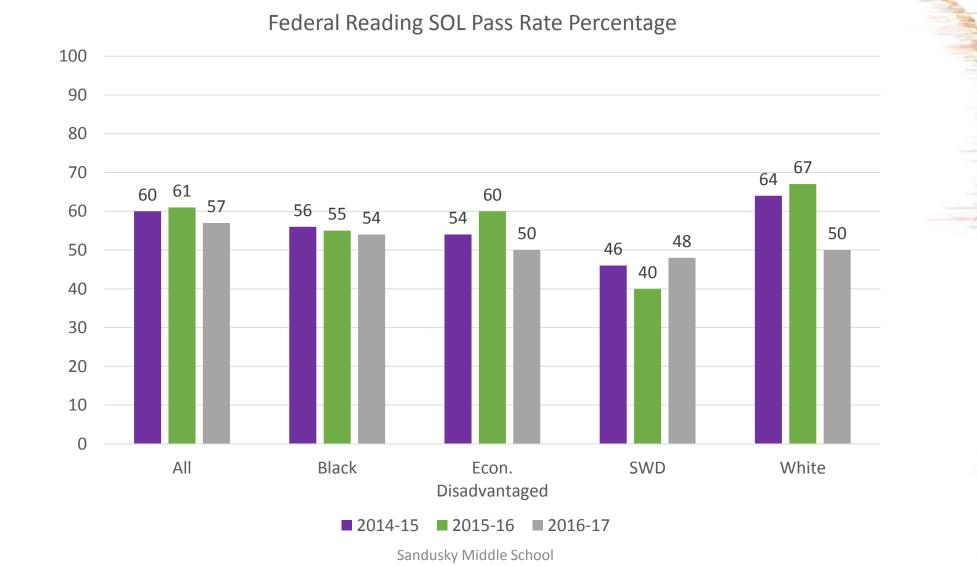
EVEMEN

I

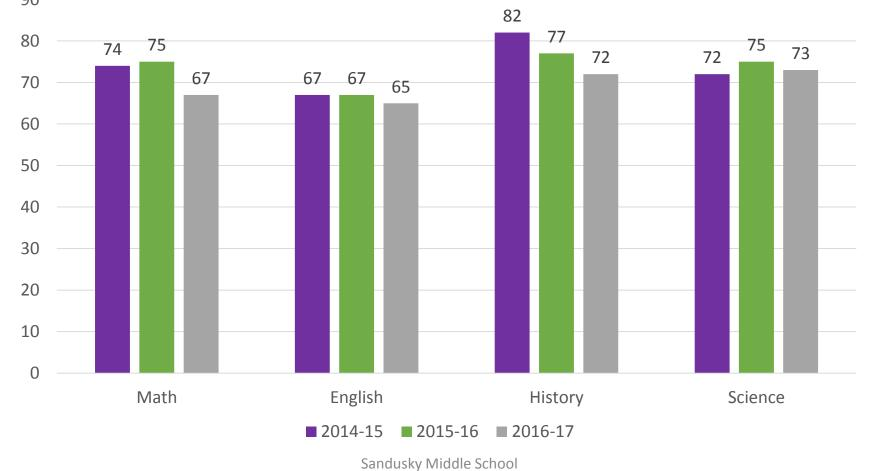
0

Every Child, By Name and By Need, To Graduation

2017-18 Targets: ALL 61%, BLACK 60%, ECON. DISADVANTAGED 55%, STUDENTS WITH DISABILITITES 53%, WHITE 55%



# GOAL Increase the percentage of students passing SOL tests in an effort to meet school accreditation Every Child, By Name and By Need, To Graduation 2015-16 Targets- Math 70%, English 75%, History 75%, Science 76% State Accreditation SOL Pass Rate Percentage 100 90 82



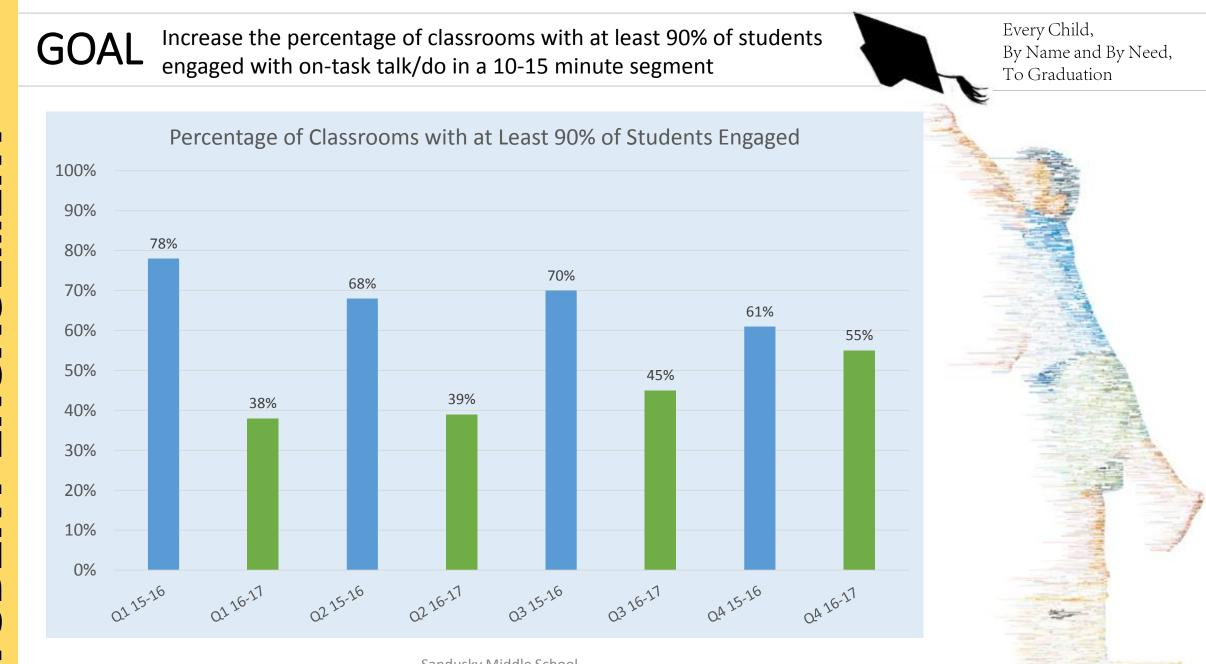
ACHIEVEMENT

#### **GOAL** Increase the percentage of students passing benchmark tests

**CHIEVEMEN** 

Every Child, By Name and By Need, To Graduation



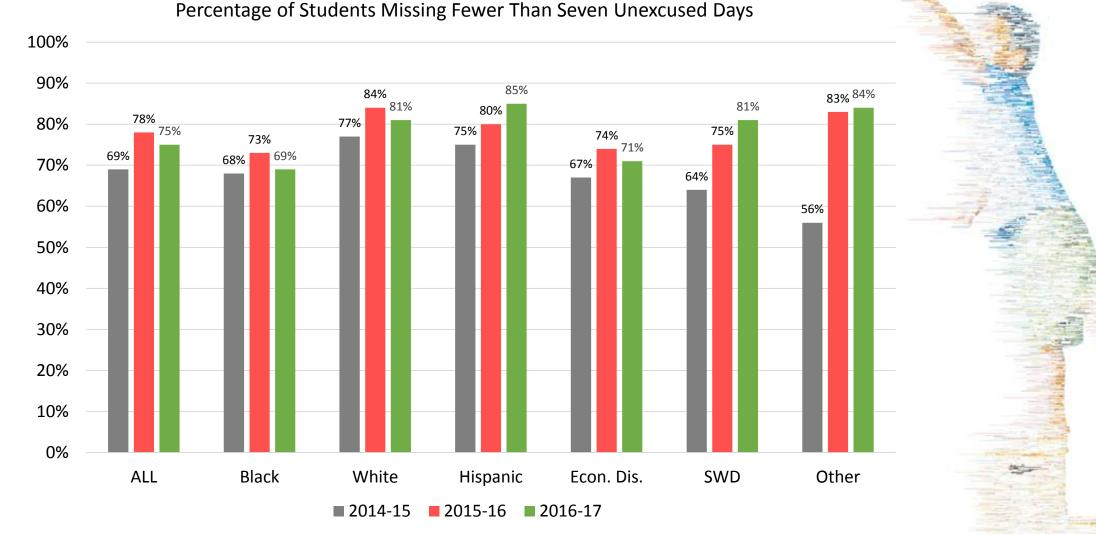


Ζ EME **IGAG** Ζ ш Ζ Ш 

# **GOAL** Increase the percentage of students who miss fewer than 7 unexcused days in a year

Every Child, By Name and By Need, To Graduation

2017-18 Targets: ALL 78%, BLACK 72%, WHITE 83%, HISPANIC 87%, ECON. DISADVANTAGED 74%, SWD 83%, OTHER 86%



# **GOAL** Increase the percentage of students who miss fewer than 10 excused days in a year

Ш

ENDANC

**F** 

DEN

2

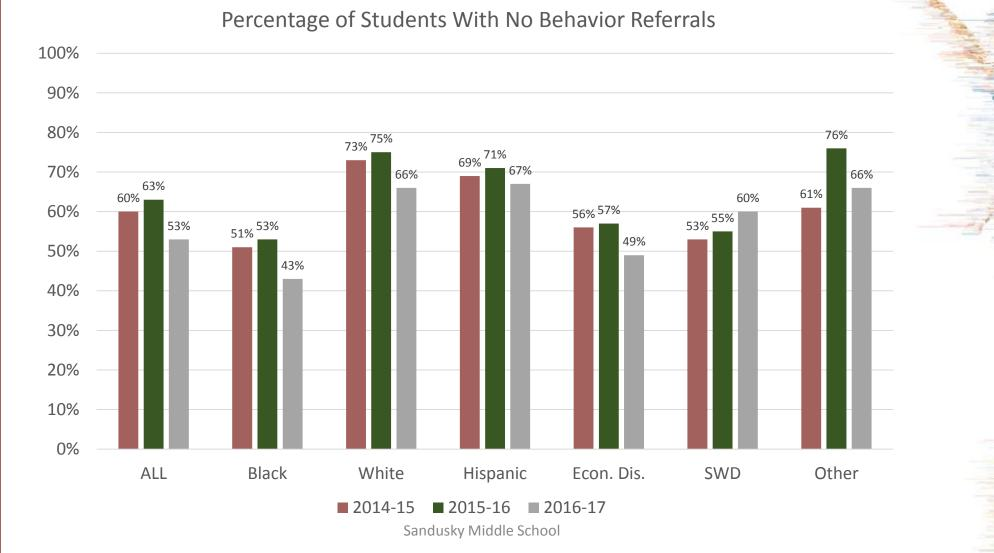
Every Child, By Name and By Need, To Graduation

2017-18 Targets: ALL 82%, BLACK 87%, WHITE 76%, HISPANIC 84%, ECON. DISADVANTAGED 82%, SWD 82%, OTHER 77% Percentage of Students Missing Fewer Than 10 Excused Days



# **GOAL** Increase the percentage of students with no behavior referrals

2017-18 Targets: ALL 58%, BLACK 49%, WHITE 69%, HISPANIC 70%, ECON. DISADVANTAGED 54%, SWD 64%, OTHER 69%

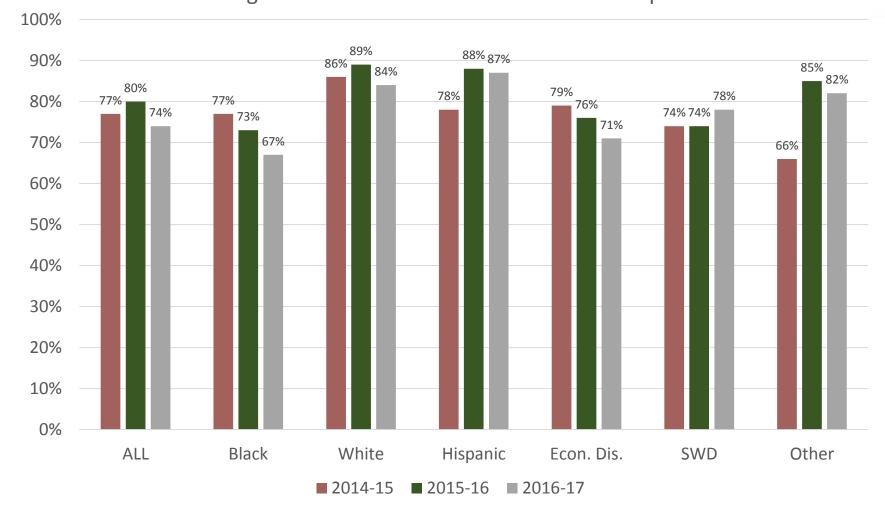


Every Child, By Name and By Need, To Graduation

BEHAVIOR

# **GOAL** Increase the percentage of students with no out of school suspensions

2017-18 Targets: ALL 77%, BLACK 70%, WHITE 86%, HISPANIC 88%, ECON. DISADVANTAGED 74%, SWD 80%, OTHER 84% Percentage of Students With No Out of School Suspensions



Sandusky Middle School

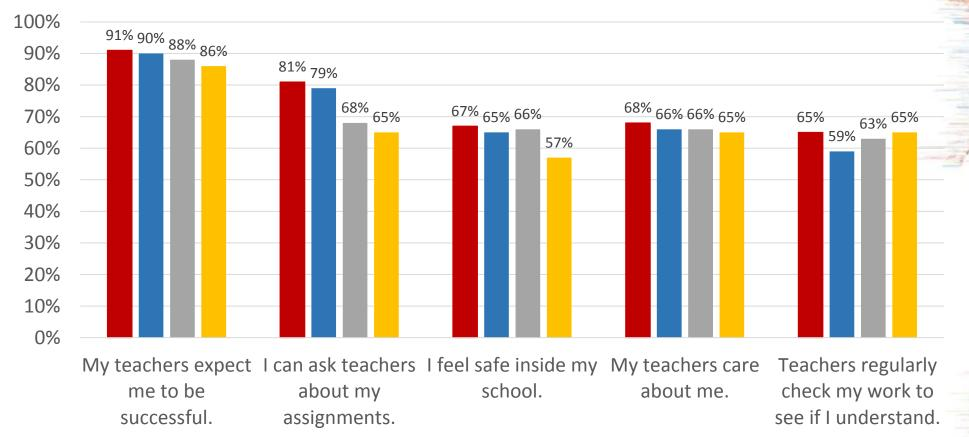
Every Child, By Name and By Need, To Graduation

# GOAL Increase the percentage of students with feelings of strong school culture

Every Child, By Name and By Need, To Graduation

#### 2015-16 LCS Middle School Students 2015-16 SMS Students

2016-17 LCS Middle School Students 2016-17 SMS Students



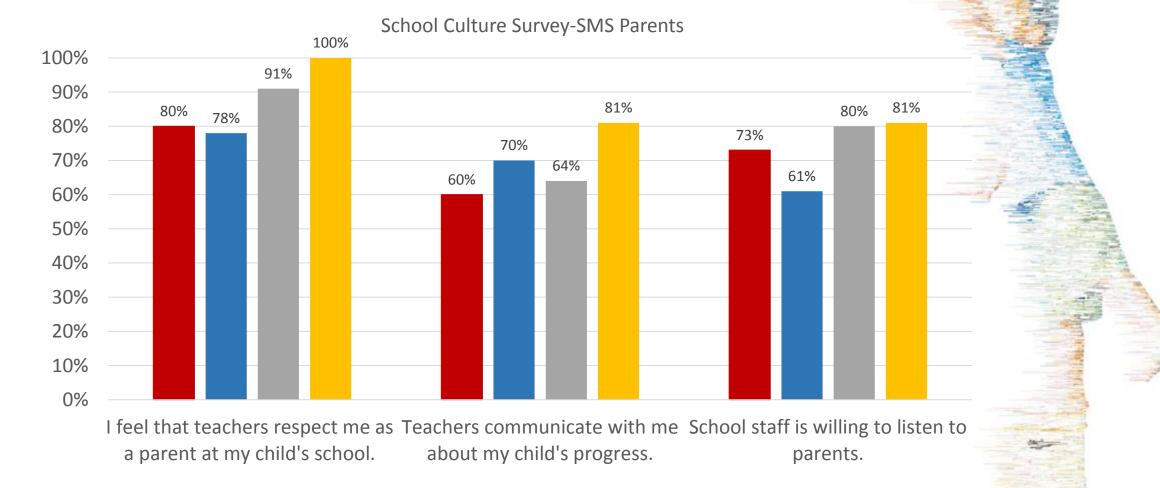
School Culture Survey- SMS Students

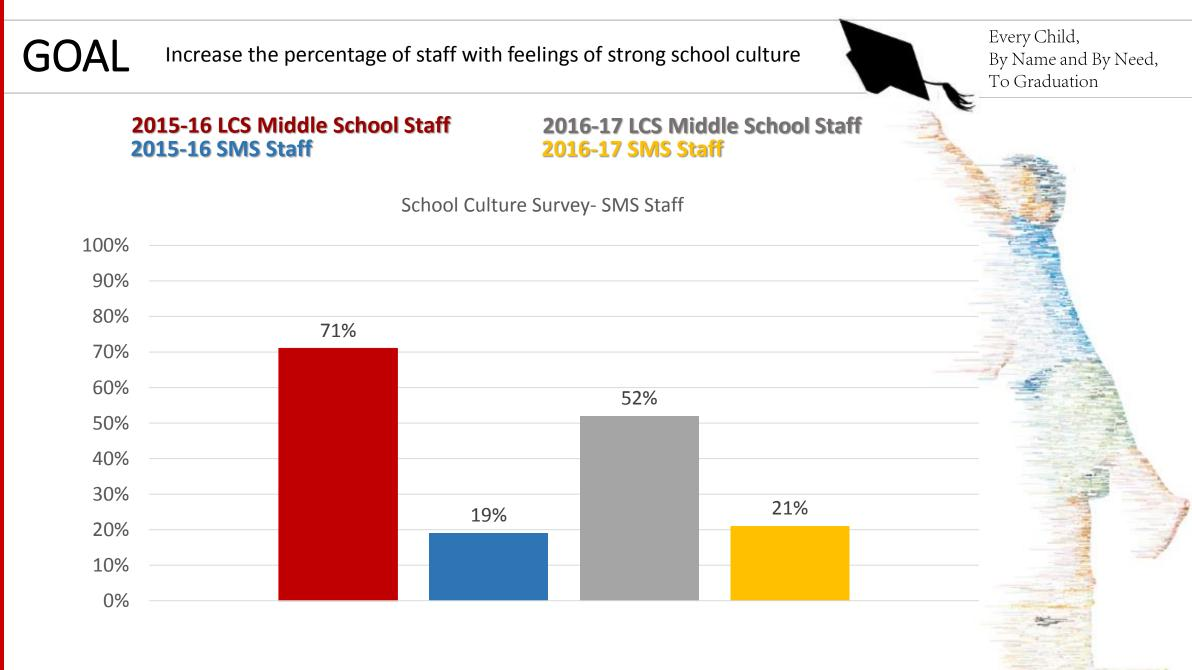
# **GOAL** Increase the percentage of parents with feelings of strong school culture

Every Child, By Name and By Need, To Graduation

#### 2015-16 LCS Middle School Parents 2015-16 SMS Parents

2016-17 LCS Middle School Parents 2016-17 SMS Parents





ш 6 T 0 5